

















# Datasheet

## **Diamond Systems**

#### EPSM-12G2F

26-Port Miniature Rugged Managed Ethernet Switch Module




The information contained in this document has been carefully researched and is, to the best of our knowledge, accurate. However, we assume no liability for any product failures or damages, immediate or consequential, resulting from the use of the information provided herein. Our products are not intended for use in systems in which failures of product could result in personal injury. All trademarks mentioned herein are property of their respective owners. All specifications are subject to change without notice.





Top side view



#### **Bottom side view**

#### Description

EPSM-12G2F is a managed Ethernet switch module in an ultra-compact 2.2" x 3.3" (55 x 84mm) size offering 24 10/100/1000Mbps copper ports and 2 1-2.5Gbps SFP ports. It supports an embedded software package offering a full suite of Layer 2 managed Ethernet switching capabilities. The module is intended to be used on a carrier board to implement a complete Ethernet switching solution. The core Ethernet switching technology is almost fully encapsulated on the module; for many applications, only the "last inch" of magnetics and I/O connectors is required to complete the circuit, enabling easy development of custom form factor compact, rugged Ethernet switch solutions.

#### **FEATURES**

COM-like virtually-complete Ethernet switch with embedded software on a compact module

Enables rapid development of custom Ethernet switch boards and systems

Compact and economical solution for applications requiring managed switching capability

Only magnetics, connectors, and input voltage regulator needed to create complete solution

Design kit available with carrier board schematics and bill of materials

24 1G copper Ethernet ports: 12 from on-board PHY, 12 from carrier board PHY

2 1G / 2.5G ports for SFP or rugged optical transceivers

Layer 2+ managed Ethernet switch software built-in

High speed connectors carry all signals to carrier board

Only 55 x 84mm / 2.2 x 3.3", same size as a business card

-40 to +85°C operating temperature supports rugged mobile applications

Heat sink and heat spreader thermal solutions and design files available

Custom carrier board design and manufacturing services available

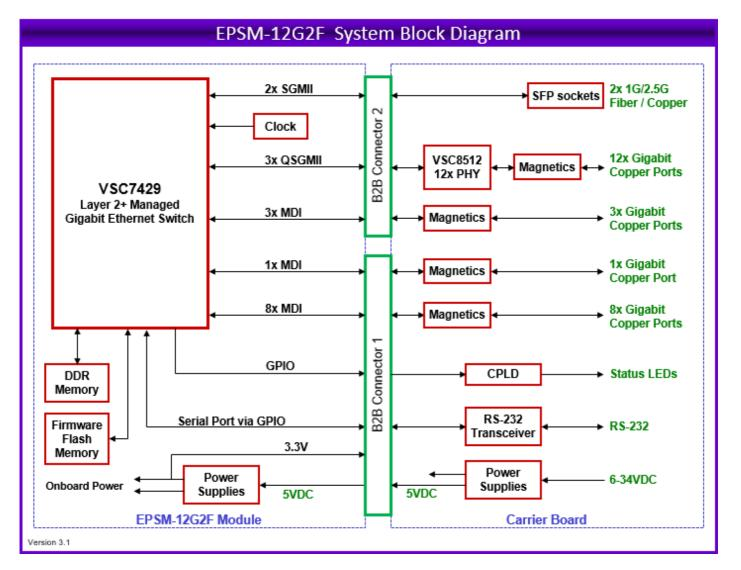
### Ethernetconnected electronics Ethernet switch module with embedded software Application-specific PCB assembly

EPSM-12G2F offers compelling advantages over in-house designed Ethernet switches requiring mid-range software features:

- Small size fits into robots, drones, and other applications where size and weight are critical
- Rugged design and wide temperature capability are ideal for vehicle applications where high levels of shock and vibration are present
- Off the shelf solution significantly reduces development time and risk
- Built-in embedded software provides the most popular managed switch features, all configurable via web or serial port interfaces, eliminating the need for any software development

#### 🔶 Block Diagram

The block diagram below shows the EPSM-12G2F module in a typical application.



**Embedded Software** 

EPSM-12G2F includes the feature-rich WebStaX Layer 2 managed Ethernet switch software. The table below shows some of the more popular features included. For a complete list of features, **click here**.

8K MAC addresses and 4K VLANs (IEEE 802.1Q)

8K IPv4 and IPv6 multicast group support

Jumbo frame support at all speeds


Flexible link aggregation support based on Layer-2 through Layer-4 information (IEEE 802.3ad)

Multicast and broadcast storm control, as well as flooding control

Rapid Spanning Tree protocol (RSTP) and MSTP

Multiple protocol support: IEEE 802.1d, IEEE 802.1w, IEEE 802.1s, and IEEE 802.1X

8 priorities and 8 QoS queues per port with scheduling



#### 🔷 Cooling Options

Two cooling accessory options are available: A heat sink provides convection cooling in a low profile, while a heat spreader provides improved conduction cooling for superior high temperature performance in applications where physical contact with the system enclosure is available.





#### 🔷 Development Support

A design guide is available with circuit details and other technical information necessary to design a carrier board around the EPSM-12G2F. A development kit is also available including:

- A technical design package (schematics, PCB layout, and Bill of Materials) of our EPS-24G4X carrier board, featuring support for 12 1G ports from the module, PHY for 12 additional 1G ports, dual SFP sockets, LED control logic, and power supply circuit
- CPLD code for status LED control logic
- A complete EPS-24G4X switch with the EPSM-12G2F module installed
- A cable kit
- Free custom branding of the embedded software (logo / color / title only; custom configurations are extra charge)

Contact Diamond Systems for further information and ordering instructions.





#### 🔶 Custom Carrier Board Design

Diamond Systems engages in the design and manufacturing of custom carrier boards for our Ethernet switch modules. Contact us to learn more about how we can provide a cost-effective, low-risk, quick time to market solution for your Ethernet switch project using the EPSM-12G2F switch module and a custom carrier board that fits your exact needs.

#### Specifications

Number of Ports	2 1G/2.5G SFP ports for fiber or copper connection
Implementation	Magnetics and SFP sockets required on carrier board
On-board Memory	4MB packet memory
Network Management	SNMP v1/v2c/v3; Web GUI and command line interface (CLI)
Power Management	ActiPHY and PerfectReach power management reduce power for shorter cable lengths and shut down power to disconnected ports
Serial Port	1 serial port for host interface; RS-232 transceiver required on carrier board
Indicator lights	Serial data stream provided for 2 LEDs per port; decoder logic required on carrier board

Form Factor	55x84mm / 2.17x3.31" (Same as COM Express Type 10)
Interconnect	Dual Samtec ERF5 series connectors, 120 pins each, 10mm board to board spacing
Input voltage	5VDC +/-5%
Power consumption	8.0W (24VDC input, 12 ports active)
Operating temperature	-40 to +85°C with DSC-provided heat sink or heat spreader
Cooling	Heat sink, 55x84mm, 16.6mm height Heat spreader, 55x104mm, 7.6mm height
Weight	85G / 3.0 oz
Rohs	Compliant
<u>م</u>	

#### Models and Accessories

EPSM-12G2F

#### available models:

EPSM-12G2F 26-port gigabit Ethernet switch module with Layer 2+ embedded software Available

Please login or signup for an online quote request.

www.diamondsystems.com | Sunnyvale, California USA | +1-650-810-2500 | sales@diamondsystems.com



Our company network supports you worldwide with offices in Germany, Austria, Switzerland, the UK and the USA. For more information please contact:

**Headquarters** 





FORTEC Elektronik AG
Augsburger Str. 2b
82110 Germering

Phone: E-Mail: Internet: +49 89 894450-0 info@fortecag.de www.fortecag.de

**Fortec Group Members** 























Distec GmbH Office Vienna Nuschinggasse 12 1230 Wien

Phone: E-Mail: Internet: +43 1 8673492-0 info@distec.de www.distec.de

Distec GmbH Augsburger Str. 2b 82110 Germering

Phone: E-Mail: Internet: +49 89 894363-0 <u>info@distec.de</u> <u>www.distec.de</u>

ALTRAC AG Bahnhofstraße 3 5436 Würenlos

Phone: E-Mail: Internet:

+41 44 7446111 <u>info@altrac.ch</u> <u>www.altrac.ch</u>

Display Technology Ltd. Osprey House, 1 Osprey Court Hinchingbrooke Business Park Huntingdon, Cambridgeshire, PE29 6FN

Phone: E-Mail: Internet: +44 1480 411600 info@displaytechnology.co.uk www. displaytechnology.co.uk

Apollo Display Technologies, Corp. 87 Raynor Avenue, Unit 1 Ronkonkoma, NY 11779

Phone: E-Mail: Internet: +1 631 5804360 info@apollodisplays.com www.apollodisplays.com